
Extended Range MetalHead™ Proximity Sensor



Note: The product images shown may change over time as products are updated.

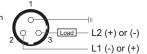
Part Number ECS2-1816U-AUU3-PTFE-100C

Features

Inductive Proximity Sensors are used in a wide variety of manufacturing operations where a metal target needs to be sensed. HTM Sensors inductive proximity sensors have a Lifetime Warranty, a CSA or UL approval, and a huge inventory for sameday shipping. For tougher applications where the sensors need more range to stay out of harm's way, or to withstand high temperatures, weld spatter, chemical exposure, oil or other rough environments, HTM Sensors has the widest range of proximity sensors on the market.

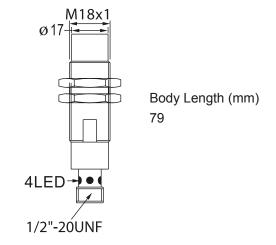
Connection

- 1 Yellow / Green
- 2 Red / Black 3 - Red / White





Dimensions



┰.				 ata	_
-	CH	nı	\sim		3

	Tooliilloai Bata	
	Body Style	Cylindrical
	Sensor Housing Material	Stainless Steel SUS303
	Sensor Face Material	1-Piece Stainless Steel
	Mounting Style	Unshielded
	Diameter	18 mm Threaded
	Sensing Range:	16 mm range
	Output Type:	AC/DC Output
	Output Function	Normally Open Output
	Connection	3-Pin Connector
	Connector Type	Micro Quick-Connect
	Operating Voltage	20-250 VAC, 50-60HZ; 20-250 VDC
	Switching Frequency	25 Hz AC; 40 Hz DC
	Operating Temperature	-20 °C - +100 °C
	Current Consumption	<2.5mA
	IP Rating:	IP68
	EMC Rating	RFI>3V/m / EFT>1kV / ESD>4Kv (contact)
	Shock Rating:	IEC 60497-5-2 Part 7.4.1&7.4.2
	Short Circuit Protected	Yes
	Reverse Polarity Protected	NO
	Max Current	200 mA
	Leakage Current	<2.5mA
	Surge Current	2.2 A for 20 ms
	Response Time	10 ms/10 ms
	Hysteresis	<15%(Sr)
	Overload Trip Point	-
	Weld Field Immune	No
	Weld Spatter Resistant	Yes - SpatterGuard™ Coated
	Body Length (mm)	79

