
## **Extended Range MetalHead™ Proximity** Sensor



Note: The product images shown may change over time as products are updated.

# **Part Number** ECS2-1816C-BRU4-PTFE-100C

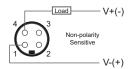
#### **Features**

Inductive Proximity Sensors are used in a wide variety of manufacturing operations where a metal target needs to be sensed. HTM Sensors inductive proximity sensors have a Lifetime Warranty, a CSA or UL approval, and a huge inventory for sameday shipping. For tougher applications where the sensors need more range to stay out of harm's way, or to withstand high temperatures, weld spatter, chemical exposure, oil or other rough environments, HTM Sensors has the widest range of proximity sensors on the market.

#### Connection

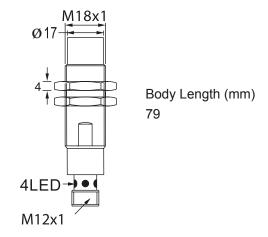
- 1 Brown
- 2 Not Used
- 3 Not Used







### **Dimensions**



T-	_  _	:-		Da	4_
10	rn	nıc	ובי	112	тэ

Cylindrical		
Stainless Steel SUS303		
1-Piece Stainless Steel		
Unshielded		
18 mm Threaded		
16 mm range		
DC 2-Wire Output		
Normally Closed Output		
4-Pin Connector		
M12x1 Quick-Connect		
10-60 VDC		
150 Hz		
-20 °C - +100 °C		
-		
IP68		
RFI>3V/m / EFT>1kV / ESD>4Kv (contact)		
IEC 60497-5-2 Part 7.4.1&7.4.2		
Yes		
Yes		
100 mA		
<0.8 mA		
-		
1 ms/1 ms		
<15%(Sr)		
>120 mA		
No		
Yes - SpatterGuard™ Coated		
79		

