
Extended Range MetalHead™ Proximity Sensor



Note: The product images shown may change over time as products are updated.

Part Number

ECS1-1808U-AZL3-PTFE

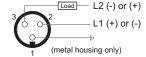
Features

Inductive Proximity Sensors are used in a wide variety of manufacturing operations where a metal target needs to be sensed. HTM Sensors inductive proximity sensors have a Lifetime Warranty, a CSA or UL approval, and a huge inventory for sameday shipping. For tougher applications where the sensors need more range to stay out of harm's way, or to withstand high temperatures, weld spatter, chemical exposure, oil or other rough environments, HTM Sensors has the widest range of proximity sensors on the market.

Connection

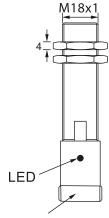


3 - White





Dimensions



Body Length (mm) 99

7/8"-16UNF-2A

_		
	hnical	l Data
166	hnical	Dala

Technical Data		
Body Style	Cylindrical	
Sensor Housing Material	Stainless Steel SUS303	
Sensor Face Material	1-Piece Stainless Steel	
Mounting Style	Shielded	
Diameter	18 mm Threaded	
Sensing Range:	8 mm Range	
Output Type:	AC/DC Output	
Output Function	Normally Open Output	
Connection	3-Pin Connector	
Connector Type	Mini Quick-Connect	
Operating Voltage	20-250 VAC, 50-60HZ; 20-250 VDC	
Switching Frequency	25 Hz AC; 40 Hz DC	
Operating Temperature	-25 °C – +70 °C	
Current Consumption	<2.5mA	
IP Rating:	IP68	
EMC Rating	RFI>3V/m / EFT>1kV / ESD>4Kv (contact)	
Shock Rating:	IEC 60497-5-2 Part 7.4.1&7.4.2	
Short Circuit Protected	Yes	
Reverse Polarity Protected	NO	
Max Current	200 mA	
Leakage Current	<2.5mA	
Surge Current	2.2 A for 20 ms	
Response Time	10 ms/10 ms	
Hysteresis	<15%(Sr)	
Overload Trip Point	-	
Weld Field Immune	No	
Weld Spatter Resistant	Yes - SpatterGuard™ Coated	
Body Length (mm)	99	

